ENGINEERED TO BE BETTER

BATTERY POWER SENSOR TAP - DECK MOUNTED

S38 HOB ANGLE - STD - B

The Australian designed and manufactured, *AutoAqua* S38 Hob Angle - Std Battery Power Sensor Tap is suitable for a range of hand washing applications, particularly in public commercial areas that experience high traffic and therefore high usage, meaning conservation of water is of paramount importance. The 6-star WELS rating ensures hygienic bathroom environments for users, delivered economically and in an environmentally sensitive fashion.

Auto)Aqua

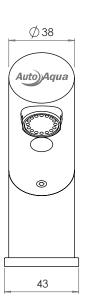
The robust construction is complemented with an array of features ensuring consistent performance. The ability to self-range to its environment, the hygienic self-flush performed every 24 hours, the extra long life battery module, coupled with its sleek design are just some of what sets the *AutoAqua* S38 Angle Hob - Std Battery Power Sensor Tap apart from other similar models on the market.

FEATURES

- Operating range self-initialisation
- 4 5 year standard battery life in normal operating conditions
- Spray type flow controller for economical water usage
- Auto Hygienic Self Flush every 24 hours
- Dual stage water filters to avoid solenoid blockages
- Optional remote control for adjustment from factory settings

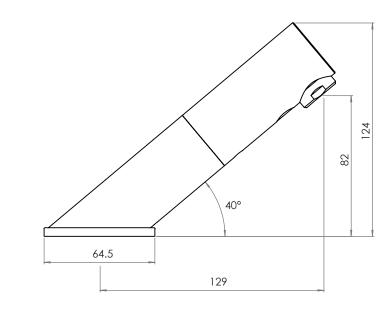


Order Code: 100-0191





TYPICAL DIMENSIONS



Every effort is made to ensure specifications are correct at the time of printing. Autoflo Pty Ltd reserves the right to make changes without prior notice. All measurements shown are in millimetres.

Proudly distributed by



WWW.AUTOFLO.COM.AU



ENGINEERED TO BE BETTER

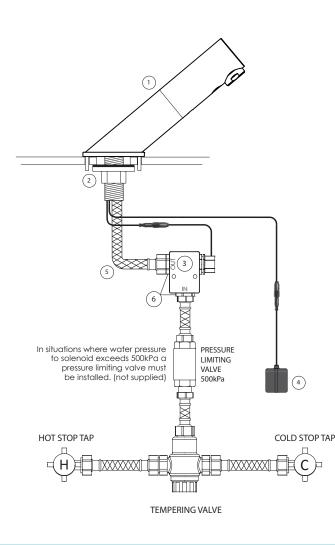
BATTERY POWER SENSOR TAP - DECK MOUNTED

TECHNICAL SPECIFICATIONS

- TAP BODY Solid brass chrome plated
- SENSOR RANGE 120mm factory set
- OPERATING SUPPLY 6v Battery Module
- OPERATING PRESSURE 50 to 500kPa
- RUN TIME Continuous 2 minutes max.
- FLOW RATING 3.5 litres per minute
- SOLENOID Latching/soft closing, brass body
- MAX TEMPERATURE 50°C



TYPICAL INSTALLATION



COMPONENTS SUPPLIED

	Item Code	Description
1	300-5119	S38 Hob Angle body with sensor
2	300-5121	S38 Hob Angle mounting kit
3	300-0110	6V Solenoid Valve
4	300-0202	6V Battery Module
5	600-0147	M10 to ½" BSP flex 500mm (1)
6	600-0133	½" BSP M/M nipple C/P (2)

*Mains version available. Order Code: 100-0192 *Surface finish variations available on special order Conditions Apply



Autoflo Pty Ltd www.autoflo.com.au



DESIGNED AND MANUFACTURED IN AUSTRALIA TO WORLD STANDARD

ENGINEERED TO BE BETTER

MAINS POWER SENSOR TAP - DECK MOUNTED

S38 HOB ANGLE - STD - M

The Australian designed and manufactured, *AutoAqua* S38 Hob Angle - Std Mains Power Sensor Tap is suitable for a range of hand washing applications, particularly in public commercial areas that experience high traffic and therefore high usage, meaning conservation of water is of paramount importance. The 6-star WELS rating ensures hygienic bathroom environments for users, delivered economically and in an environmentally sensitive fashion.

Auto)Aqua

The robust construction is complemented with an array of features ensuring consistent performance. The ability to self-range to its environment, the hygienic self-flush performed every 24 hours, the capability for multiple tap installations from one power source, coupled with sleek design are just some of what sets the *AutoAqua* S38 Hob Angle - Std Mains Power Sensor Tap apart from other similar models in the market..

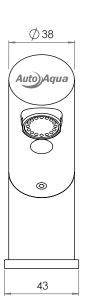
TYPICAL DIMENSIONS

FEATURES

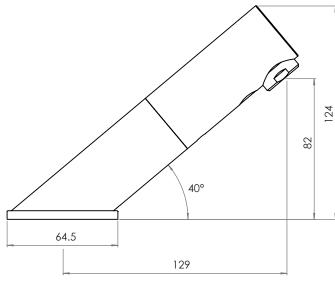
- Operating range self-initialisation
- Accessories available for multiple tap installations from one power source
- Spray type flow controller for economical water usage
- Auto Hygienic Self Flush every 24 hours
- Dual stage water filters to avoid solenoid blockages
- Optional remote control for adjustment from factory settings



Order Code: 100-0192







Every effort is made to ensure specifications are correct at the time of printing. Autoflo Pty Ltd reserves the right to make changes without prior notice. All measurements shown are in millimetres.

Proudly distributed by



WWW.AUTOFLO.COM.AU



Auto)Aqua

ENGINEERED TO BE BETTER

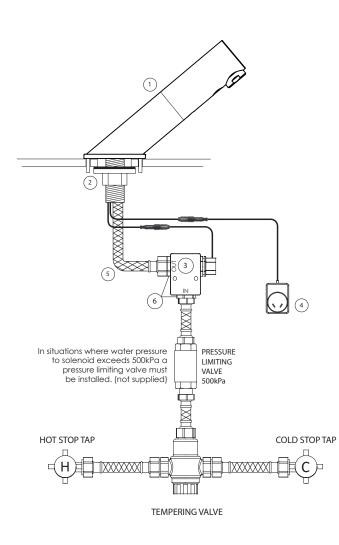
MAINS POWER SENSOR TAP - DECK MOUNTED

TECHNICAL SPECIFICATIONS

- TAP BODY Solid brass chrome plated
- SENSOR RANGE 120mm factory set
- OPERATING SUPPLY 6v Power Pack
- OPERATING PRESSURE 50 to 500kPa
- RUN TIME Continuous 2 minutes max.
- FLOW RATING 3.5 litres per minute
- SOLENOID Latching/soft closing, brass body
- MAX TEMPERATURE 50°C



TYPICAL INSTALLATION



COMPONENTS SUPPLIED

	Item Code	Description
1	300-5119	S38 Hob Angle body with sensor
2	300-5121	S38 Hob Angle mounting kit
3	300-0110	6V Solenoid Valve
4	300-0208	6V Power Pack
5	600-0147	M10 to ½" BSP flex 500mm (1)
6	600-0133	½" BSP M/M nipple C/P (2)

*Battery version available. Order Code: 100-0191 *Surface finish variations available on special order Conditions Apply



Autoflo Pty Ltd www.autoflo.com.au



DESIGNED AND MANUFACTURED IN AUSTRALIA TO WORLD STANDARD